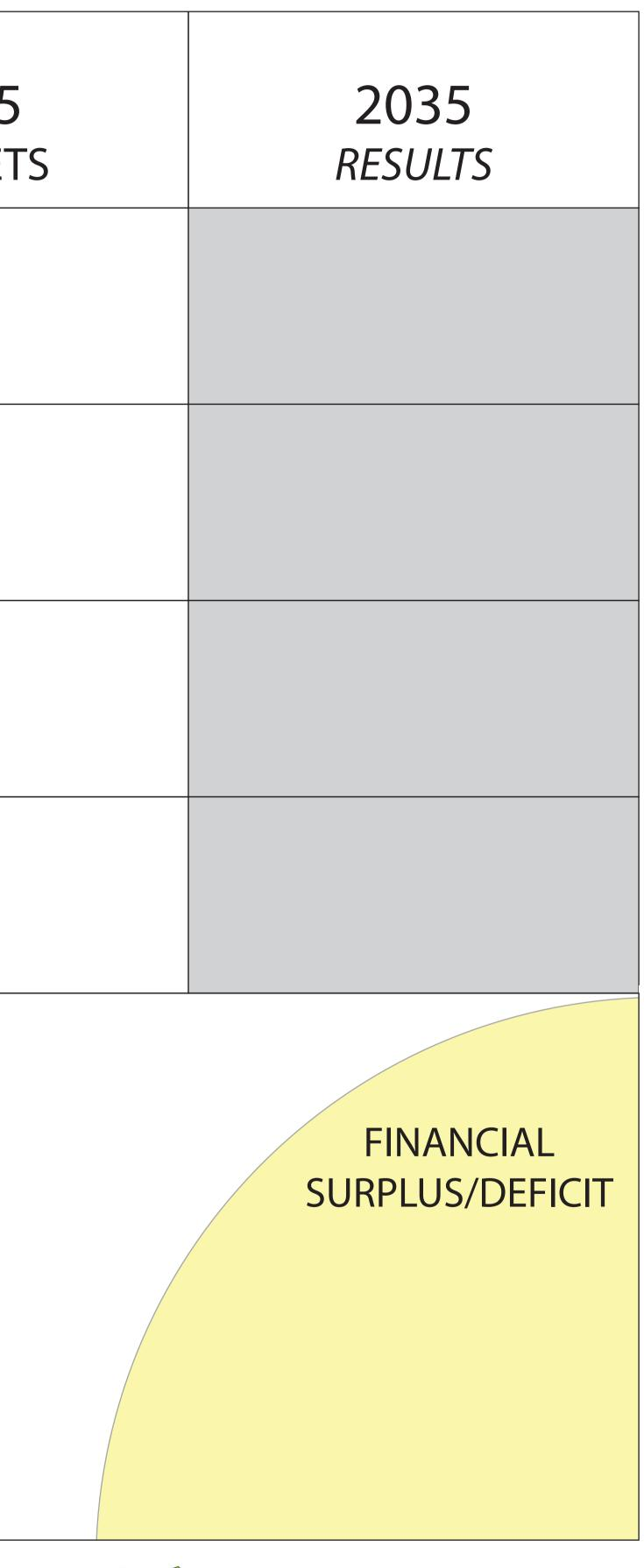
TARGETS & RESULTS REGION: *NORTH*

Group name	2012	2035	2035
		BAU	TARGET
Energy related CO2 emissions (tonnes per capita per year)	6,4 t	6,4 t	
Total energy consumption	101 bricks	111 bricks	
Share of renewables	22%	23%	
Consumption of oil and gas	60 bricks	66 bricks	

Other targets:





ENERGYCROSSROADS

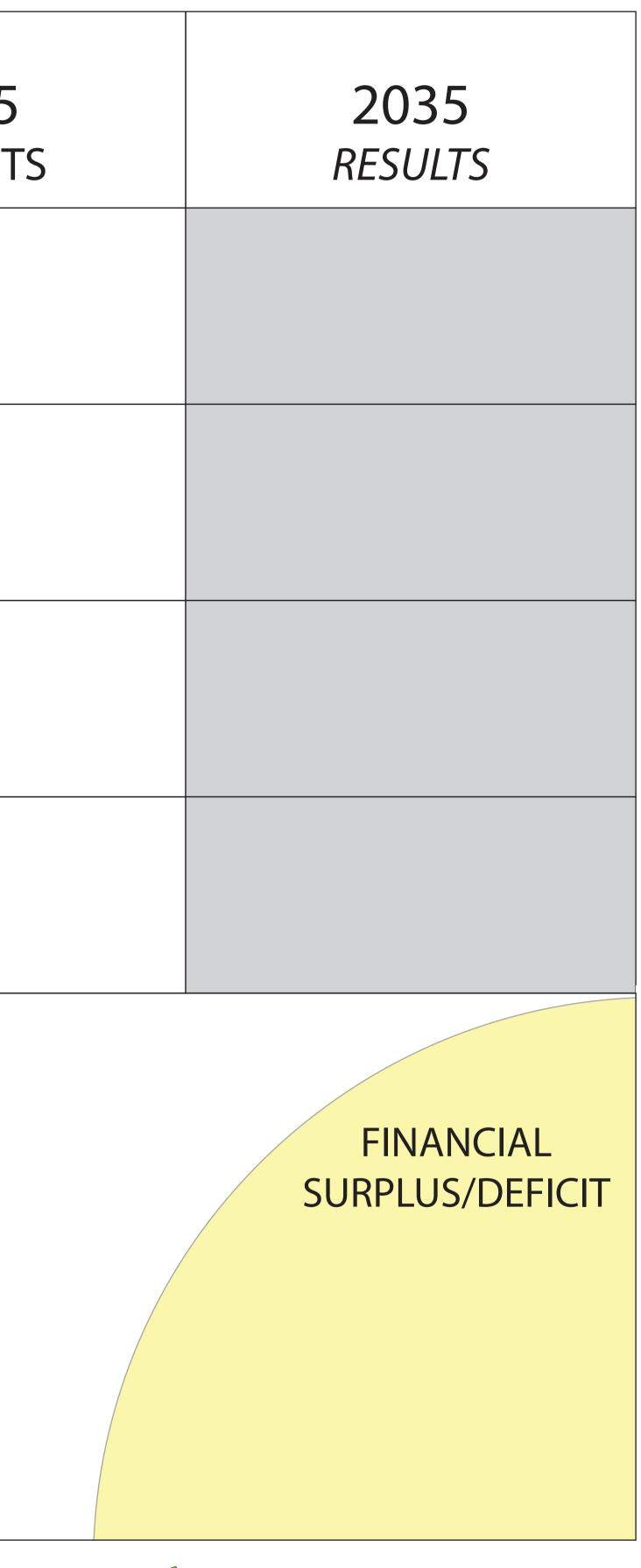
TARGETS & RESULTS REGION: EAST

Group name Energy related CO2 emissions (tonnes per capita per year) Total energy consumption 14 Share of renewables Consumption of oil and gas

7

Other targets:

2012	2035 BAU	2035 TARGET
7,1 t	7,1 t	
43 bricks	141 bricks	
14%	14%	
8 bricks	77 bricks	



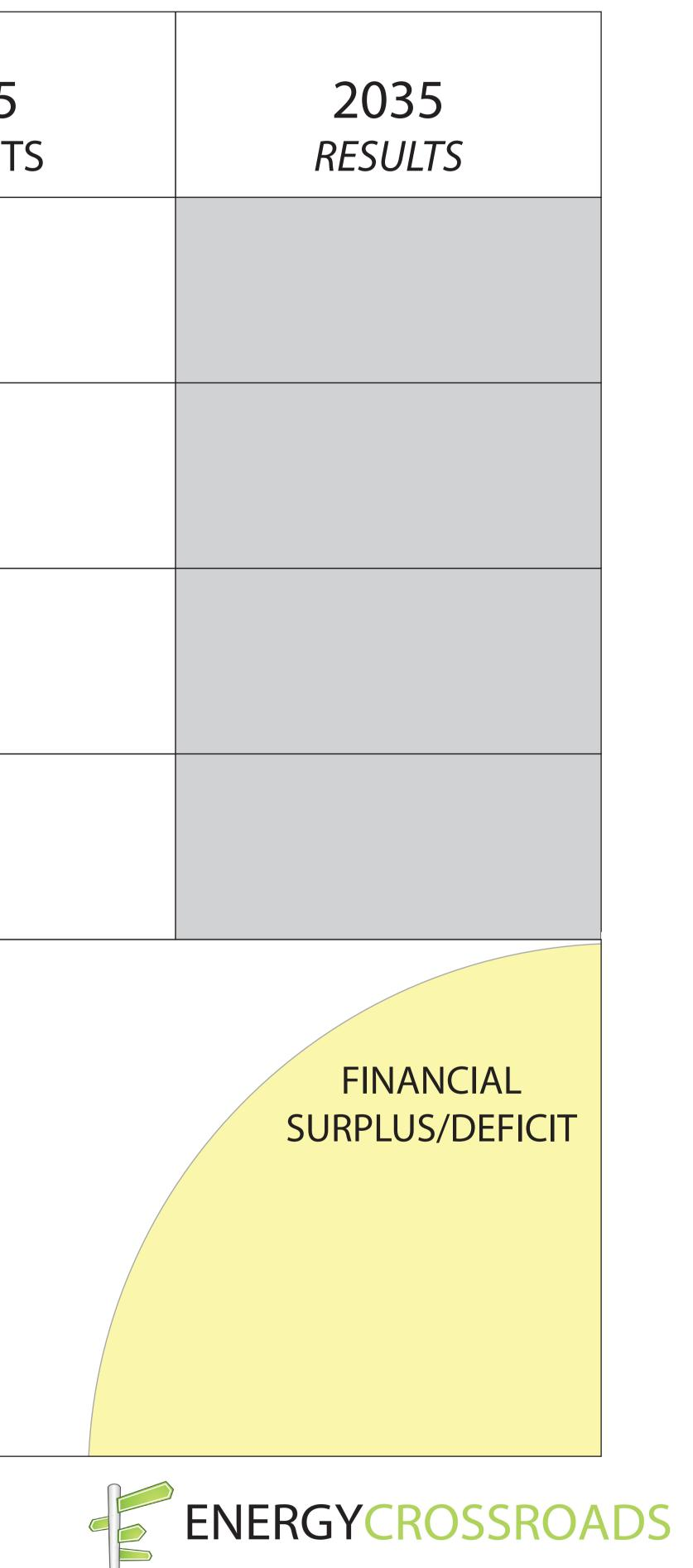


^{*} ENERGYCROSSROADS

TARGETS & RESULTS REGION: SOUTH

Group name	2012	2035 BAU	2035 TARGET
Energy related CO2 emissions (tonnes per capita per year)	4,7 t	5,9 t	
Total energy consumption	127 bricks	154 bricks	
Share of renewables	18%	18%	
Consumption of oil and gas	84 bricks	102 bricks	

Other targets:



TARGETS & RESULTS REGION: *WEST*

			1
Group name	2012	2035 BAU	2035 TARGET
Energy related CO2 emissions (tonnes per capita per year)	6,0 t	6,1 t	
Total energy consumption	102 bricks	111 bricks	
Share of renewables	10%	9%	
Consumption of oil and gas	61 bricks	68 bricks	
	1	1	1

Other targets:

